

# **National Weather Service**

Disclaimer: The information contained in this briefing is time sensitive which should be taken into consideration while viewing.

# **Weekly Weather Briefing NWS Atlanta/Peachtree City** For the week starting November 21st, 2024



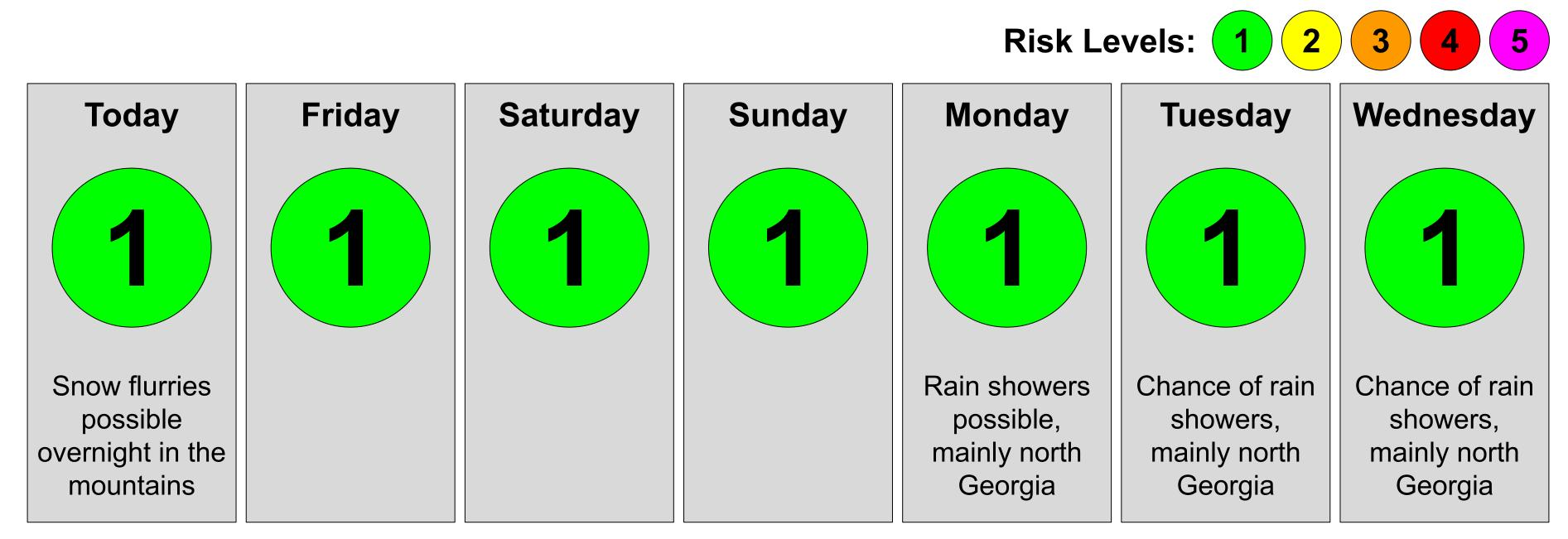


National Oceanic and Atmospheric Administration U.S. Department of Commerce

## November 21, 2024 11:40 AM



# The Week Ahead





# Weather Highlights

- Dry, cool, and breezy through Friday.
- Gradual warming trend heading into next week.
- Next rain-producing system arrives early to middle of next week.



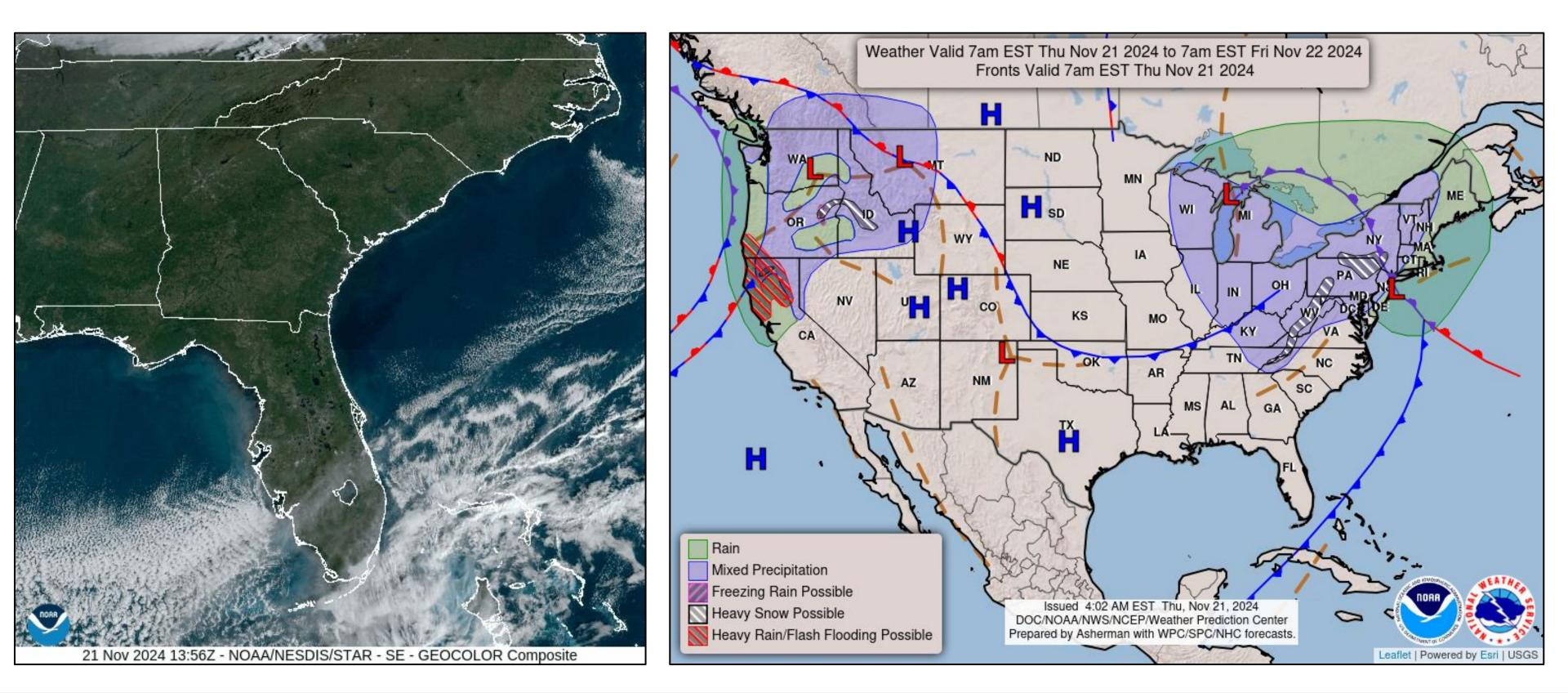
## November 21, 2024 11:40 AM

next week. arly to middle of next week.



# **Today and Tonight**

Dry, cool, and breezy, with snow flurries possible in the mountains overnight





## November 21, 2024 11:40 AM



# 7 Day Temperature Outlook

Cool for the next few days, then gradual warming heading into next week

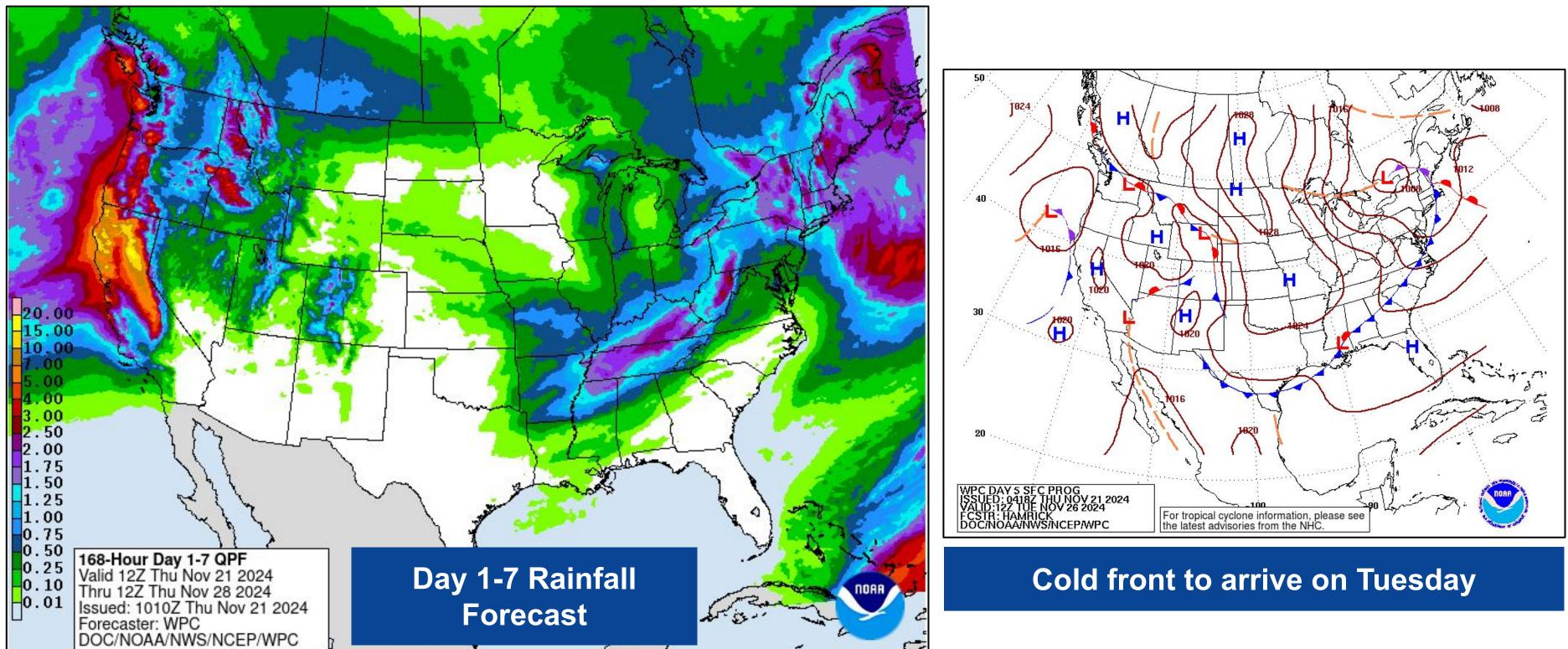
N	laximu	m Tem	peratu	re Fore	ecast (	°F)			Minimum	Minimum Temperature Forecast (°F)					
	11/21 <b>Thu</b>	11/22 <b>Fri</b>	11/23 Sat	11/24 Sun	11/25 <b>Mon</b>	11/26 <b>Tue</b>	11/27 <b>Wed</b>	Gradual	11/22 Fri	11/23 Sat	11/24 Sun	11/25 <b>Mon</b>	11/26 <b>Tue</b>	11/27 Wed	
Americus	59	56	62	68	73	73	69	warming	36	36	37	43	55	49	
Athens	56	53	61	66	70	68	63	Athens	36	36	36	40	51	44	
Atlanta	54	50	57	65	69	65	63	Atlanta	35	37	38	44	50	45	
Blairsville	48	45	54	64	64	60	58	Blairsville	30	32	32	38	43	39	
Canton	54	49	55	63	68	63	61	Canton	35	34	34	41	46	42	
Carrollton	54	50	57	65	69	65	63	Carrollton	32	32	33	41	47	43	
Columbus	61	56	63	68	75	72	69	Columbus	s 37	37	38	45	55	49	
Dalton	54	50	56	63	66	62	58	Dalton	36	36	36	43	44	44	
Dublin	60	56	62	67	72	74	68	Dublin	37	36	36	40	54	47	
Eatonton	58	53	61	67	71	70	66	Eatonton	35	36	36	40	51	45	
Gainesville	53	50	59	65	68	65	61	Gainesville	a 35	36	36	41	49	44	
Griffin	55	50	58	65	70	67	63	Griffin	35	36	36	43	50	45	
La Grange	56	52	59	65	70	67	65	La Grange	34	34	34	42	50	44	
Louisville	60	56	62	68	73	74	67	Louisville	36	35	35	39	53	45	
Macon	60	55	63	68	73	72	68	Macon	37	37	37	41	52	47	
Marietta	53	49	55	63	68	64	61	Potential for Marietta	35	36	36	43	48	44	
Rome	55	52	58	64	69	64	61	widespread Rome	32	32	32	41	43	43	
Trenton	54	51	57	65	68	62	60	freezing Trenton	34	34	35	45	43	43	
Vidalia	60	56	62	68	73	75	69	temperatures Vidalia	38	38	39	42	51	50	
50 55 60 65 70 75 80 Maximum Temperature Forecast (°F) Created: 10 am EST Thu 11/21/2024   Values are maximums over the period beginning at the time shown.							time shown.	(plus patchy	<sup>25</sup> <sup>30</sup> <sup>35</sup> <sup>40</sup> <sup>45</sup> <sup>50</sup> <sup>55</sup> Minimum Temperature Forecast (°F) Created: 10 am EST Thu 11/21/2024   Values are minimums over the period beginning at the time shown.						



## November 21, 2024 11:40 AM

Gradual warming





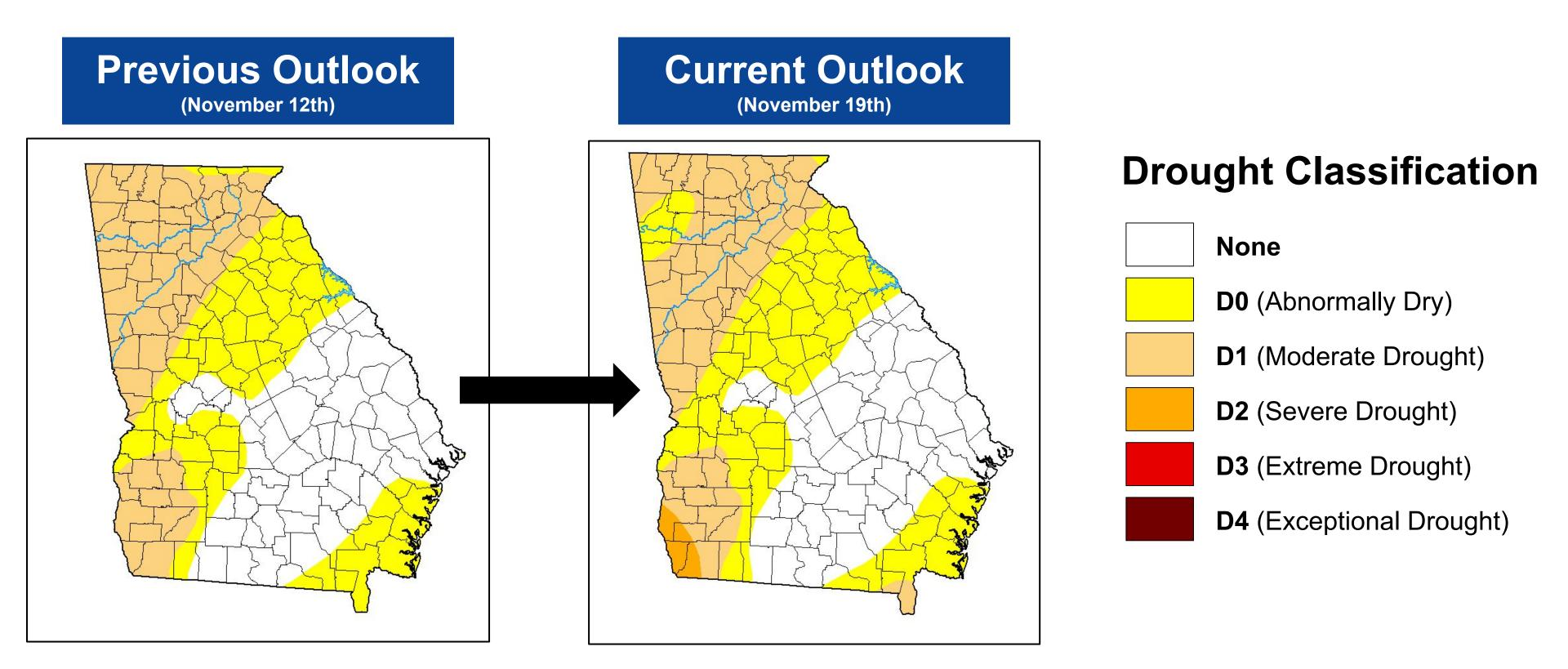


## November 21, 2024 11:40 AM



# **Drought Monitor**

Not much change between November 12th and 19th

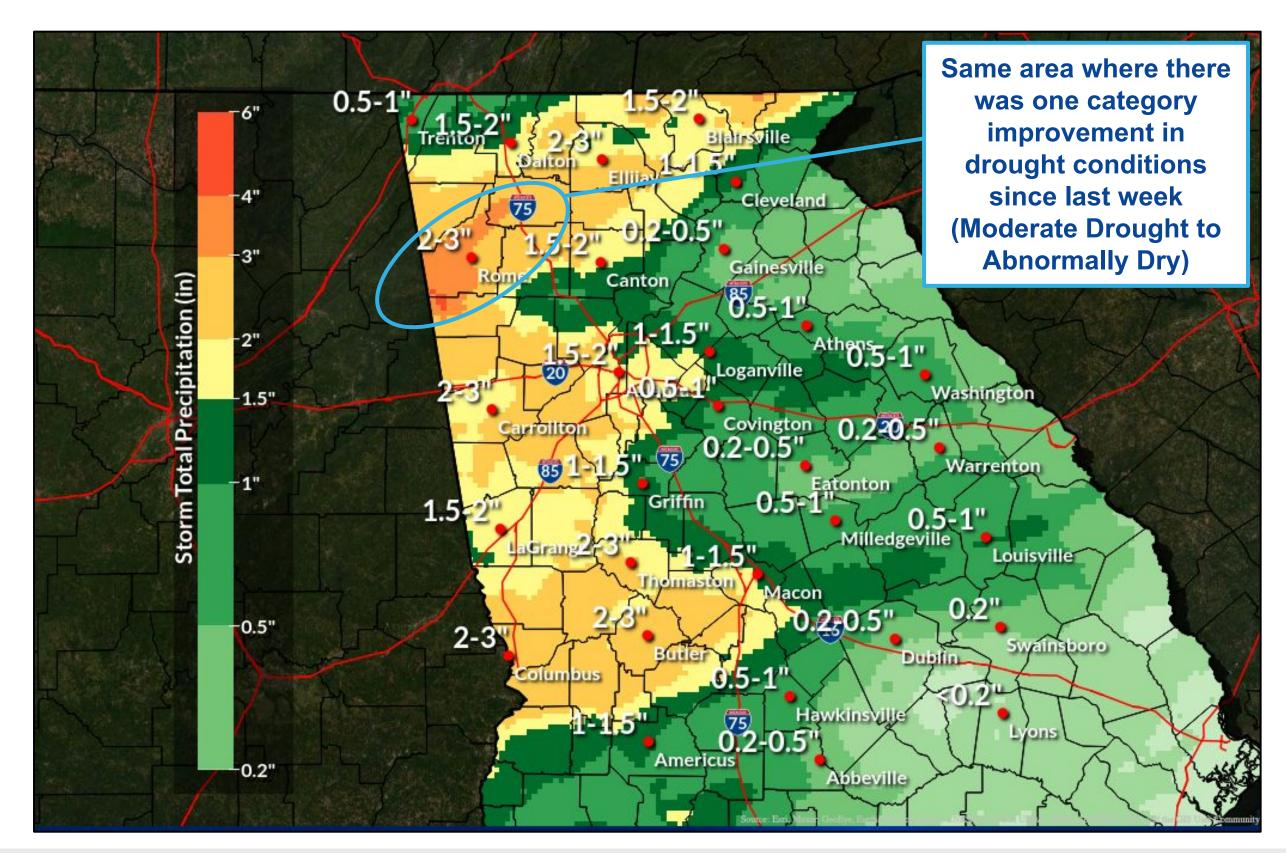






# **Rainfall Totals**

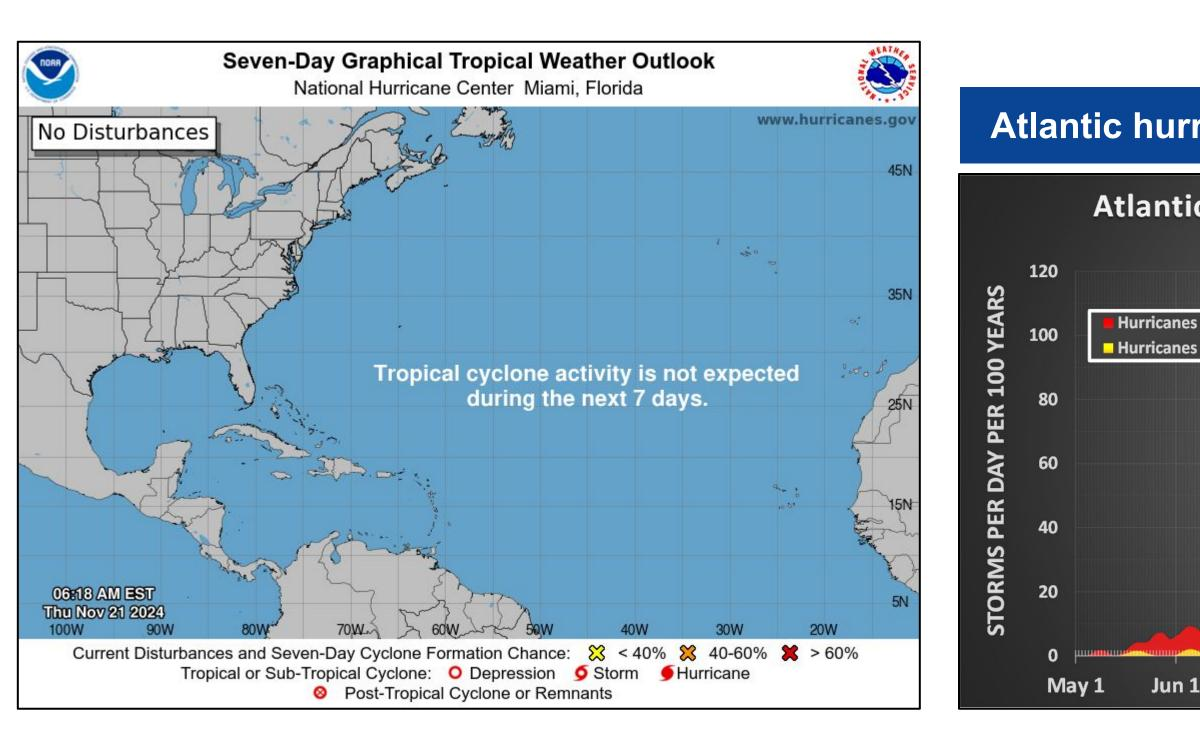
## **Tuesday morning through Wednesday evening**





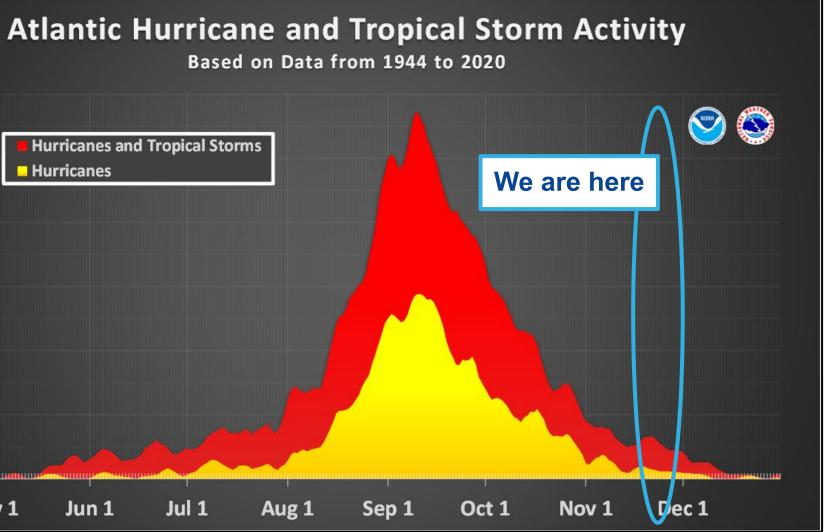
## November 21, 2024 11:40 AM

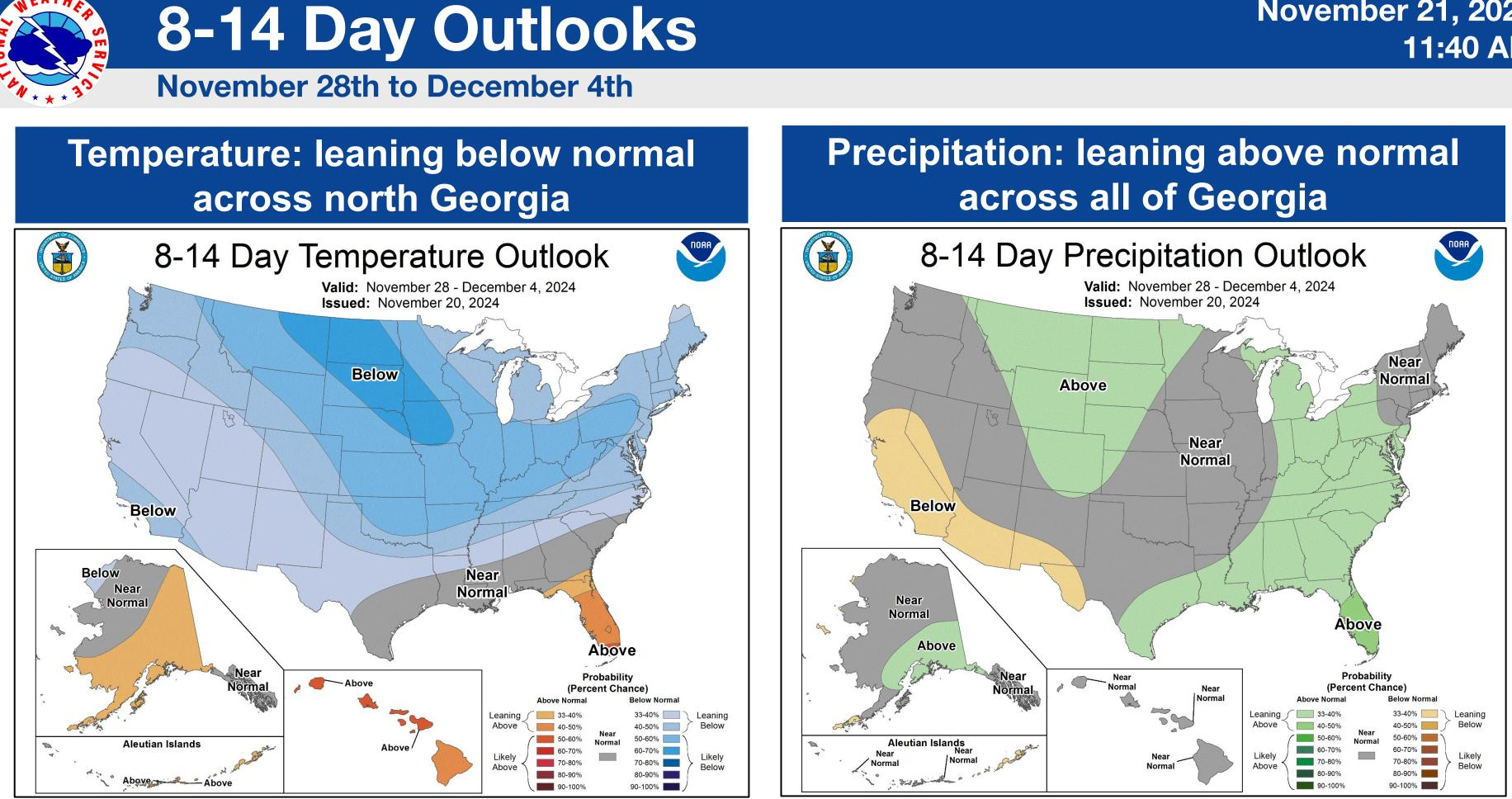






### Atlantic hurricane season coming to a close soon...







Atmospheric Administration

U.S. Department of Commerce



[].

NOAA

# **Contact Information**

**By Phone** 770-486-1133

Via Email sr-ffc.webmaster@noaa.gov

**Online** weather.gov/atlanta weather.gov/ffc/briefings

**NWS Chat** *EMs, Media, and approved partners* 

**Decision Support** 

weather.gov/ffc/dss

National Oceanic and Atmospheric Administration

## November 21, 2024 11:40 AM

